

15A 600V Fast recovery diode

1 Description

15A, 600V Ultrafast Diodes They have a low forward voltage drop and are of planar, silicon nitride passivated, ion-implanted, epitaxial construction. These devices are intended for use as energy steering/clamping diodes and rectifiers in a variety of switching power supplies and other power switching applications. Their low stored charge and ultrafast recovery with soft recovery characteristics minimizes ringing and electrical noise in many power switching circuits, thus reducing power loss in the switching transistor

TO-220F provides insulation voltage rated at 2000V RMS from all three terminals to external heatsink. TO-220F series comply with UL standards (File ref:E252906).

2 Features

- Low power loss,
- high efficiency Low forward voltage,
- high current capability High surge capacity
- Super fast recovery times
- high voltage

3 Applications

- Switching Power Supply
- Power Switching Circuits
- General Purpose

4 Electrical Characteristics

4.1 Absolute Maximum Ratings (Tc=25°C, unless otherwise noted)

| (1) K — A(2) | V _{BR} = 600V V _{F(Max)} = 1.7V I _{F(AV)} = 15A |
|----------------------|--|
| 1 2 | 1 2 |
| TO-220F-2L | TO-220-2L |

| PARAMETER | | SYMBOL | VALUE | UNIT |
|--|------------------|--------------------|---------|------|
| Peak Repetitive Reverse Voltage | | V _{RRM} | 600 | V |
| Working Peak Reverse Voltage | | V _{RWM} | 600 | V |
| DC Blocking Voltage | | V _R | 600 | V |
| Average Rectified Forward Current | TO-220(Tc=135℃) | I _{F(AV)} | 15 | Α |
| | TO-220F(Tc=100℃) | | 15 | ~ |
| Repetitive Peak Surge Current | | IFRM | 30 | A |
| Nonrepetitive Peak Surge Current t=8.3ms | | I _{FSM} | 200 | A |
| Avalanche Energy L=1mH | | E _{AS} | 36 | mJ |
| Operating Junction Temperature Range | | Tj | -55~150 | °C |
| Storage Temperature Range | | T _{stg} | -55~150 | °C |

4.2 Thermal Characteristics

| PARAMETER | SYMBOL | VAL | UE | UNIT | |
|---|-------------------|--------|---------|------|--|
| FARAMETER | STWBOL | TO-220 | TO-220F | UNIT | |
| Thermal Resistance, Junction to Case-sink | R _{thJC} | 1.15 | 2.1 | °C/W | |



4.3 Electrical Characteristics

| PARAMETER | SYMBOL | TEST CONDITION | MIN | TYP | MAX | UNIT |
|-----------------------|--------|--|-----|------|------|------|
| | | $I_F = 5A$ | - | 1.10 | - | V |
| Maximum Instantaneous | | I _F = 10A | - | 1.28 | - | V |
| | | I _F = 15A | - | 1.42 | 1.70 | V |
| Forward Voltage | VF | I _F = 15A, T _C = 150℃ | - | - | 1.50 | V |
| | | I _F = 20A | - | 1.52 | - | V |
| | | I _F = 30A | | 1.75 | | V |
| Maximum Instantaneous | IR | V _R = 600V | - | - | 5.0 | uA |
| Reverse | | V _R = 600V, T _a = 150℃ | - | - | 2.0 | mA |
| Maximum Reverse | trr | V _R =30V IF=1A -dI/dt=50A/us | - | 36 | 50 | ns |
| Recovery Time | | | | | | |
| Total capacitance | Ctot | V _R =0V f=1MHz | - | 220 | - | pF |
| DC Blocking Voltage | VBR | I _R =100uA | 600 | - | - | V |

(Tc=25°C,unless otherwise noted)

DEFINITIONS

VF = Instantaneous forward voltage (pw = 300µs, D = 2%).

IR = Instantaneous reverse current.

 $R\theta JC$ = Thermal resistance junction to case.

pw = pulse width.

D = duty cycle.

5 Typical characteristics diagrams

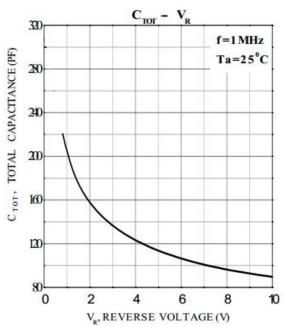


FIGURE 1. Total capacitance vs Voltage

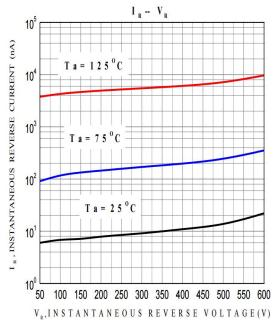
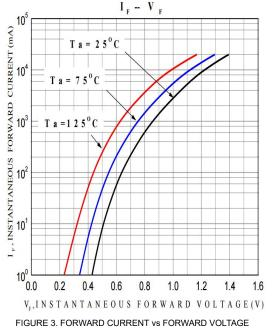


FIGURE 2. REVERSE CURRENT vs REVERSE VOLTAGE



MUR1560G



6 Typical Test Circuit and Waveform

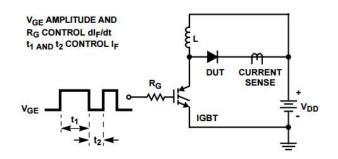


FIGURE 5. trr TEST CIRCUIT

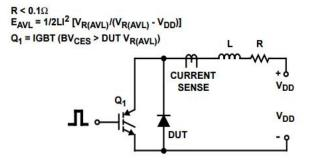


FIGURE 7. AVALANCHE ENERGY TEST CIRCUIT FIGURE

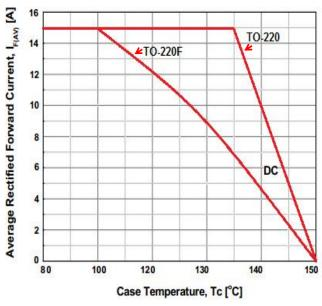


FIGURE 4. CURRENT DERATING CURVE

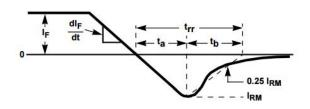


FIGURE 6. trr WAVEFORMS AND DEFINITIONS

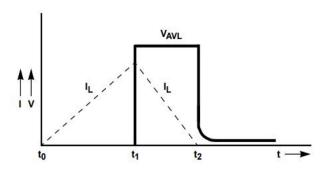


FIGURE8. AVALANCHE CURRENT AND VOLTAGE WAVEFORMS



7 Product Specifications and Packaging Models

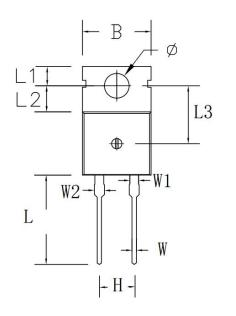
C

Ī

| Product Model | Package Type | Mark Name | RoHS | Package | Quantity |
|---------------|--------------|-----------|---------|---------|----------|
| MUR1560G | TO-220C | MUR1560G | Pb-free | Tube | 1000/box |
| MURF1560G | TO-220F | MURF1560G | Pb-free | Tube | 1000/box |

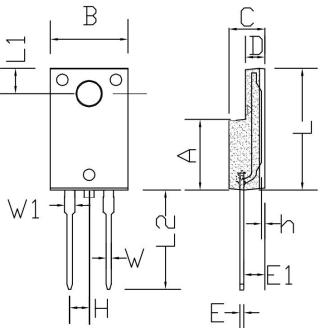
8 Dimensions

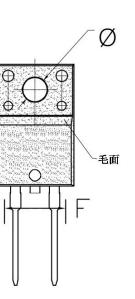
TO-220C-2L PACKAGE OUTLINE DIMENSIONS



| | Symbol [Variable] | Dimensions In | Millimeters | Dimensions | In Inches |
|----------|-------------------|---------------|-------------|------------|-----------|
| | Symbol | min. | max. | min. | max. |
| | A | 8.80 | 9.30 | 0.346 | 0.366 |
| | В | 9.70 | 10.30 | 0.382 | 0.406 |
| | С | 4.25 | 4.75 | 0.167 | 0.187 |
| _ | D | 1.20 | 1.45 | 0.047 | 0.057 |
| | Е | 0.40 | 0.60 | 0.016 | 0.024 |
| A | H | 5.08 TYP | | 0.201 TYP | |
| 1 | W | 0.60 | 0.95 | 0.024 | 0.037 |
| <u> </u> | W1 | 1.05 | 1.45 | 0.041 | 0.057 |
| | W2 | 1.20 | 1.60 | 0.047 | 0.063 |
| Ī | L | 12.60 | 13.40 | 0.496 | 0.528 |
| | L1 | 2.45 | 2.95 | 0.096 | 0.116 |
| | L2 | 3. 45 | 3.95 | 0.136 | 0.156 |
| | L3 | 8.15 | 8.65 | 0.321 | 0.341 |
| | Φ | 3. 50 | 3.90 | 0.138 | 0.154 |
| | | | | | |

TO-220F-2L PACKAGE OUTLINE DIMENSIONS





| | DimensionsIn | Millimeters | |
|--------|--------------|-------------|--|
| Symbol | min. | max. | |
| А | 7.90 | 8.50 | |
| В | 10.00 | 10.50 | |
| С | 4.30 | 4.90 | |
| D | 2.80 | 3.20 | |
| L | 14.80 | 15.30 | |
| h | 0.40 | 0.60 | |
| L1 | 2.90 | 3.40 | |
| L2 | 12.65 | 13.45 | |
| W | 0.60 | 0.80 | |
| W1 | 1.15 | 1.55 | |
| Н | 2.54 | TYP | |
| E | 0.60 | 0.70 | |
| φ | 2.90 | 3.40 | |
| E1 | 2.40 | 2.90 | |
| F | 7.75 | 8.25 | |



9 Attentions

- Jiangsu Donghai Semiconductor Co.,Ltd. reserves the right to change the specification without prior notice! The customer should obtain the latest version of the information before making the order and verify that the information is complete and up to date.
- It is the responsibility of the purchaser for any failure or failure of any semiconductor product under certain conditions. It is the responsibility of the purchaser to comply with safety standards and to take safety measures in the system design and machine manufacturing of Jiangsu Donghai Semiconductor Co.,Ltd. products in order to avoid potential risk of failure. Injury or property damage.
- Product promotion is endless, our company will be dedicated to provide customers with better products.

10 Appendix

Revision history:

| Date | REV. | Description | Page |
|------------|------|-------------|------|
| 2022.03.15 | 1.0 | Original | |